

Meeting with Parents

Level: Primary 1

3 Jan 2023

Slides will be sent to you via PG by 3pm

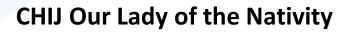
CHIJ Our Lady of the Nativity *Simple in Virtue, Steadfast in Duty*







- P1 Orientation Video
- Introduction of P1 teachers
- Welcome & Introduction to Primary Education
 - Ms Christina Teo, Principal & Mdm Hanizah, Year Head
- ICT @ Primary 1 matters
 - Mdm Sarina Ismail, HOD ICT
- Curriculum & Assessment Matters
 - Ms Serene Ler, Level Head (CL) and Mrs Masturah Azman, Teacher (Pri 1)





Welcome to the IJ OLN family!

Principal, Ms Christina Teo

CHIJ Our Lady of the Nativity *Simple in Virtue, Steadfast in Duty*

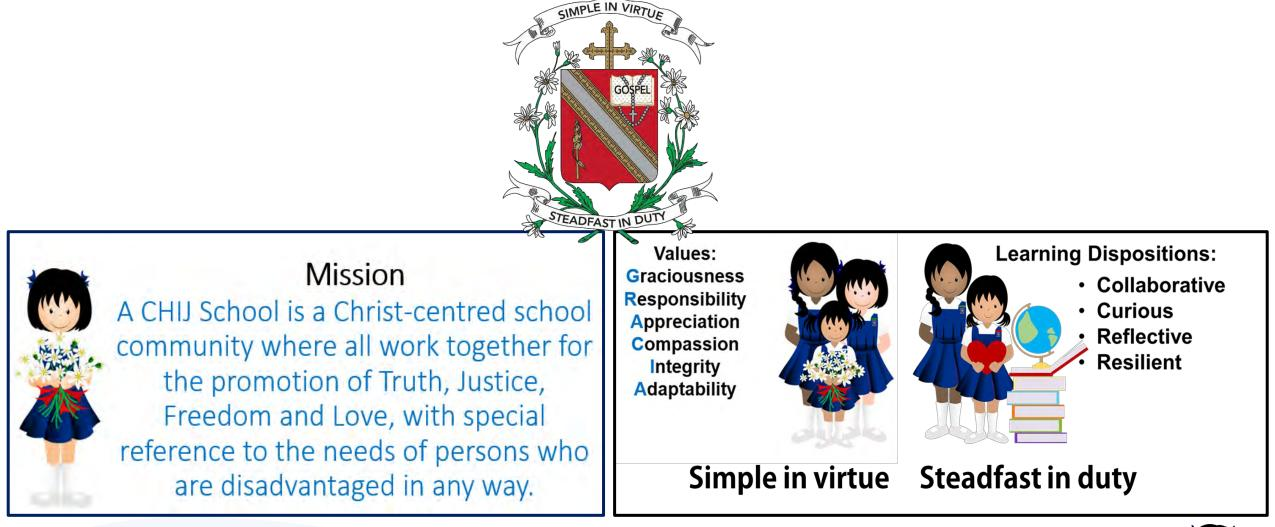




- What we teach
- What we say
- How we behave
- What we see

- Values Education & other lessons. Activities & events
- Clarity of expectations
- Interaction of pupils with one another & teachers
- Opportunities to reflect on individual values

Teaching Character the IJ Way



Vision: Girls of Today for Tomorrow



Our environment is a catholic one, e.g. prayers, rooms, verses



Driveway

Lobby

We are a Catholic school



Our Catholic identity is seen in how we celebrate programmes

Celebration of Key Events

Events in Liturgical Calendar

- 1. Ash Wednesday
- 2. Lent and Easter
- 3. Marian months
- 4. Christmas and Thanksgiving

- 1. Open of School Year
- 2. Chinese New Year
- 3. Founder's Day

School Events

4. Prefect's Investiture

- Includes mass or paraliturgy
- Take place during assembly
- Designed to be inclusive for all students to participate in and learn from





Chinese New Year Mass and Blessing of Oranges



Fr Kenson Koh from Nativity Church conducting mass



Blessing of oranges

We are a Catholic school



Our values are infused in our school-wide programme, e.g.

Project G.O.O.D (Gift of One Dollar)



- Students are encouraged to put aside one dollar over a week.
- Funds collected are donated to IJHCC (Infant Jesus Homes and Children's Centres)



Our values are infused in our school-wide programme, e.g.

Meaningful Monday

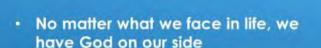
MEANINGFUL MONDAY

MEANINGFUL MONDAY

The Lord is my strength and my song; he has become my salvation.

Psalms 118:14

A verse taken from Sunday's readings



- We turn to Him when we are in trouble
- God has saved us
- We thank God for His wonderful love



Do you turn to God when you are faced with challenges or when you are feeling down?

In this week, let us offer up our worries to God and have faith in Him.

Explanation and interpretation of verse







Whatever your task, work heartily, as serving the Lord and not men. Colossians 3:23 - 24



Are you delivering your daughter's <u>forgotten</u> lunch or water bottle? Her homework, stationery, books, shoes, PE/CCA attire, etc.?

STOP.

LET YOUR CHILD LEARN RESPONSIBILITY.



Your daughter will learn to be independent and responsible if you don't bring these forgotten items to school to bail her out, even if you sincerely believe that it's your fault and not hers. She will not lose out, fail or miss out on her chance to become a contributing citizen of society just because she does not have the item you were thinking of delivering.

Let's work together to build the character and resilience of our next generation.

As stated in the School Organiser, our school will not be accepting the delivery of any forgotten items / birthday cakes / goodie bags.

Platforms to Celebrate our Girls' Growth

Values	Leadership & Service	Co-Curricular Achievement	Curricular Achievement
 Sr Deirdre O'Loan Award IJ Angel Award 	 Edusave EAGLES Mother Mathilde Award Laudato Si Award 	 Edusave EAGLES IJ OLN Sports Award IJ OLN Aesthetics Award NAPFA 	 Mabel Dodampe Award (Proficiency in a Subject Award) Edusave Scholarships Edusave Merit Bursary Edusave Good Progress
Acts according to the IJ Mission and		Remains steadfast in	Barre Award
GRACIA values	Leads with initiative and serves with love	the face of challenges	Communicates confidently, Thinks creatively, reflects thoughtfully



Programmes for Catholics

TLC – Together Learning about Christ



- During curriculum time
- Variety of activities (how to pray, reflecting on parables, learning hymns)
- Develops attitudes, values and ethics as a child of God





Programmes for Catholics

Celebrating Marian Month of May



Craft Session for P5 Catholic students



Walking rosary prepared by students



Praying the rosary together

We are happy to share our programmes for Catholic girls:

- Would Catholic parents like to volunteer to work with us? Please contact us at chijoln@moe.edu.sg
- Non-Catholics are welcome to join in the programmes for Catholic girls but only with consent from parents





The IJ OLN Girl For Tomorrow ...



- 1. Leads with initiative, serves with love
- 2. Thinks creatively and critically
- 3. Communicates confidently, and
- 4. Remains steadfast in the face of challenges

Revised : June 2022

(because she believes in) Truth, Justice, Freedom and Love, with special reference to the needs of persons who are disadvantaged in any way.



Schedule for Orientation Day and Dismissal Matters

Sharing by Lower Primary Year Head, Mdm Hanizah

CHIJ Our Lady of the Nativity *Simple in Virtue, Steadfast in Duty*





Day 1 Programme - Students

PERIOD	1	2	3	4	5	6	7	8	9	10	11
TIME	7.45 - 8.30	8.30 - 9.00	9.00 - 9.45	9.45-10.00	10.00-10.30	10.30-11.00	11.00-11.30	11.30 -12.00	12.00-12.30	12.30-1.15	1.20
(Students) 1 Ch - 1Ho0740am Proceed to class0745 - 0945 - Ice-breaker activity - Class Activity (Activity Booklet D1) - Story time (The Kissing hand)0945 - Proceed to canteen for Recess(Students) 1 Jo - 1 Tr			s Time & Co-ETs	School Tour <u>Level 1</u> Art Rm, PAL Rm, Library, Eco Gardens, <u>Level 2</u> Staff Rm, GO, Canteen, Dental Clinic <u>Level 3.</u> Hall		Art Room 1 Art Room 2		I I	<u>Sch Bus</u> Hall <u>SCC</u>		
		with FTs & Co-FTs		Music A Art Re Art Re PAL R	Music (Art & Activity) oom 1 oom 2 oom 1 oom 2						





Day 1 Programme - Parents

PERIOD	1	2	3	4	5	6	7	8	9	10	11
TIME	7.45 - 8.30	8.30 - 9.00	9.00 - 9.45	9.45-10.00	10.00-10.30	10.30-11.00	11.00-11.30	11.30 -12.00	12.00-12.30	12.30-1.15	1.20
(Parents)		ts' briefi school h	-	Child's Re	cess Time	Parents to proceed t respective classroon Parent-Te Networki session	o the e P1 ns for eacher	ICT Session	Parents to school pr lunch	o leave emise for	Pick child up at Lower Ponggol



Teacher-Parent Networking session & ICT Hands on session

(P1 Co-Fts will lead parents to the classroom from the lobby after P1 recess) Date : 3 Jan 2023

Time : 10.30am- 12.00pm

Venue : P1 Classrooms

Agenda

- Learning @ OLN
- Communication Channels
- Class Matters

*Other meetings will be scheduled for later this year.

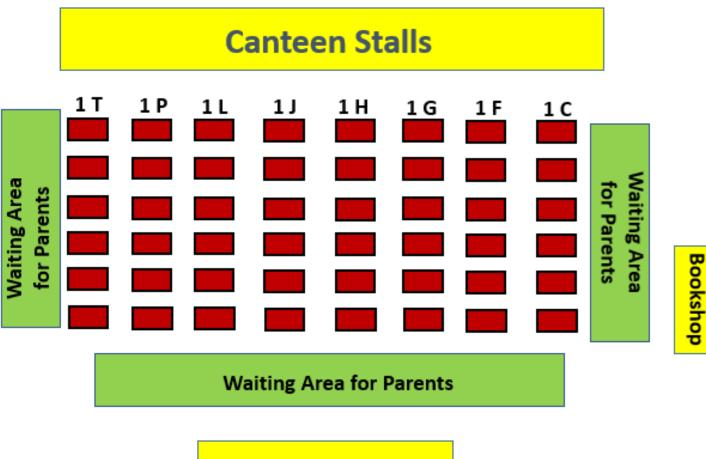


Recess Schedule

Day 1 (P1 only)		Day 2 onwards			
P1: 9:45am – 10.30am	1 Leve	l Per Recess			
7.40um 10.00um		Recess Time	Snack Time		
	P1	10.00am -10.30am	Between 8.30am-9.00am		
		P4 sisters as recess buddies	To bring healthy snacks		
	P4	10.30am to 11.00am			



P1 Recess (Day 1)



General Office



Dismissal for 3 January to 13 January

- Teachers will bring P1s to the various dismissal points Bus (hall), SCC (hall), Side Gate 2.
- Girls waiting for older sisters will wait in ISH Lower Ponggol.

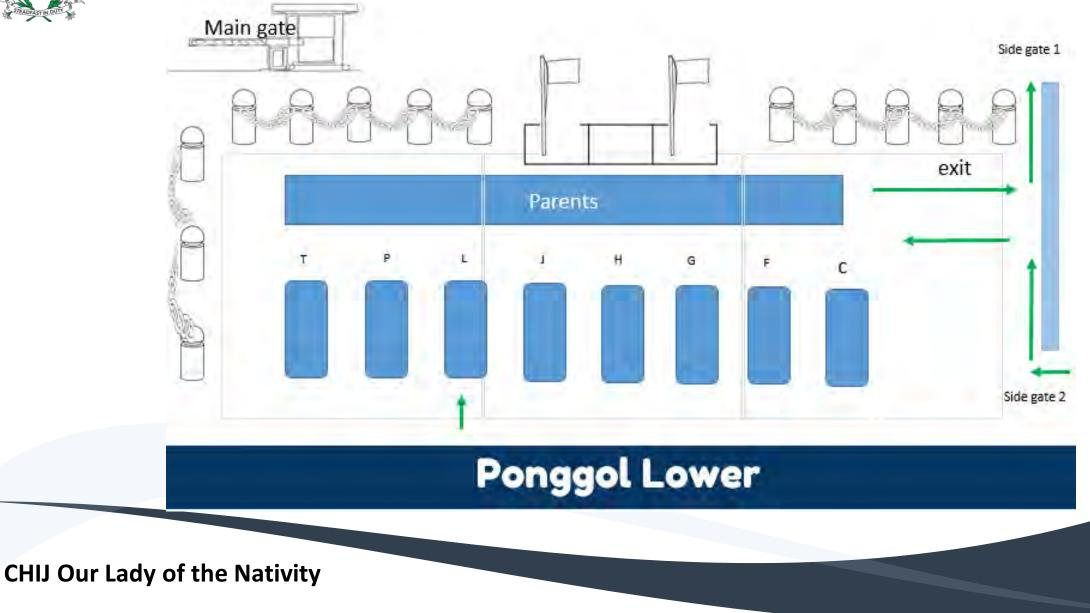
Parents/ Caregivers:

- Parents who opted to pick up their daughter from school will be allowed to enter school (ISH Lower Ponggol) via side gate 2 upon showing the child's name tag (issued at registration today)
 - Students will only be released to authorized adults
 - Teachers will call parents if the authorized adult is more than 15 minutes late. Please pick up your child punctually.
 - Caregivers will not be allowed to wait in school for an older child.





Dismissal for 3 January





Dismissal Matters

Dates	Class	Mondays - Friday	Dismissal Point
3 Jan to 13 Jan	All P1 pupils	1.20pm	ISH Lower Ponggol
From 16 Jan onwards	All P1 Classes	1.30pm	Side Gate 2
4 Jan onwards	P2 & P3 Classes	1.30pm	Side Gate 2
	P4 – P6 Classes	1.30pm	Side Gate 1



Dismissal Matters – Side Gate 2

- Teacher will bring the class down to Side Gate 2
- Security guard will announce the name of class
- Security guard will also indicate the dismissal of class on the Dismissal Chart

PRIMARY 1 Dismissal Chart				
CHARITY				
1 FAITH	x 1 1 1			
1 GRACE	, , , , , , , , , , , , , , , , , , , ,			
1 HOPE	THEFT			
1 JOY	Pressenting (
1 LOVE				
1 PEACE				
1 TRUTH				



Dismissal Matters – School Bus

- Gathering point (school buses): School Hall (school staff & bus drivers will be present)
- Students should be tagged according to the school bus number. Bus company has already issued it. The school staff will ensure that the tags are tied on to bags.
- Subject teachers will send pupils to the hall & direct them to the correct bus queue.
- Note: The school buses leave the school premises from 1:30pm.





CHIJ Our Lady of the Nativity

Dismissal Matters – Student Care Centre(s)

- Student Care Centre (COMMIT Learning Schoolhouse): Subject teachers will take students to the school hall to meet SCC staff.
- External Student Care Centres
 - Some Student Care Centres pick the students up from CHIJ OLN.
 - Subject teachers will bring these students to Ponggol Lower & hand them over to the Student Care Centre teachers.
 - These students will be seated in Ponggol Lower to wait for their transport to the Student Care Centre.



ICT Matters Sharing by Head of Department (ICT), Ms Sarina

CHIJ Our Lady of the Nativity *Simple in Virtue, Steadfast in Duty*



The following will be covered:

- 1. Tok-Tok: Communication
- 2. Student Learning Space (SLS)
- 3. Student iCON
- 4. Koobits & other ICT platforms
- 5. Home-Based Learning: What to expect
- 6. Cyber Wellness

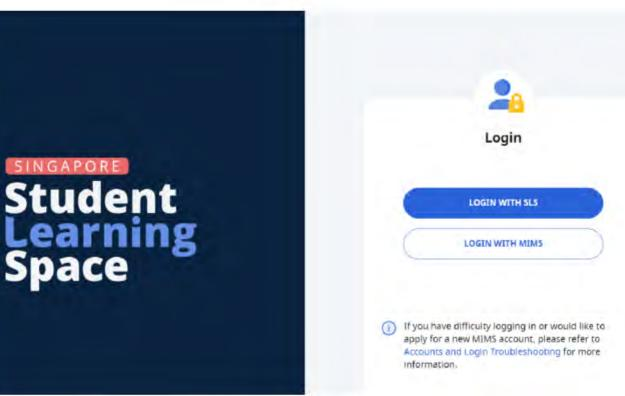


Communication Apps @ IJOLN

Parents Gateway (PG)	Tok-Tok
Parents receive announcements, letters, consent forms, travel declaration etc. via PG	Allows for 1 or 2 way- communication between teachers and parents, mainly on class-level matters (similar to WhatsApp)
Parents give consent via the app for participation in school activities	Provides timely feedback



Student Learning Space



https://learning.moe.edu.sg

The SLS is an online platform with tools and curriculumaligned resources for all students to learn anytime, anywhere, collaboratively and at their own pace. With the SLS, students can take greater ownership of their learning and pick up skills and habits that prepare them for lifelond learning.



Student iCON

31	-	-		4	
Calendar	Classroom	Contacts	Does	Drive and Docs	Forms
Google Hangouts	Jamboard	Кеер	Meet	Sneets	Sites
Slices					

student iCON is a suite of Google apps that helps to better support your learning and collaboration with others.



What Can Your Child Do with Student iCON?



Jamboard and Meet: Brainstorm with your teachers and classmates on a virtual whiteboard over video conferencing.



Classroom: Access lesson materials easily and be alerted of upcoming assignment deadlines.



Drive: Share and collaborate on documents with your teachers and classmates easily.



Student iCON – Consent via PG

You must have given your consent for your daughter to have access to these systems. A letter via PG was sent on 29 December 2022.





Other ICT Platforms

Teachers may tap on other learning platforms to support learning









CHIJ Our Lady of the Nativity

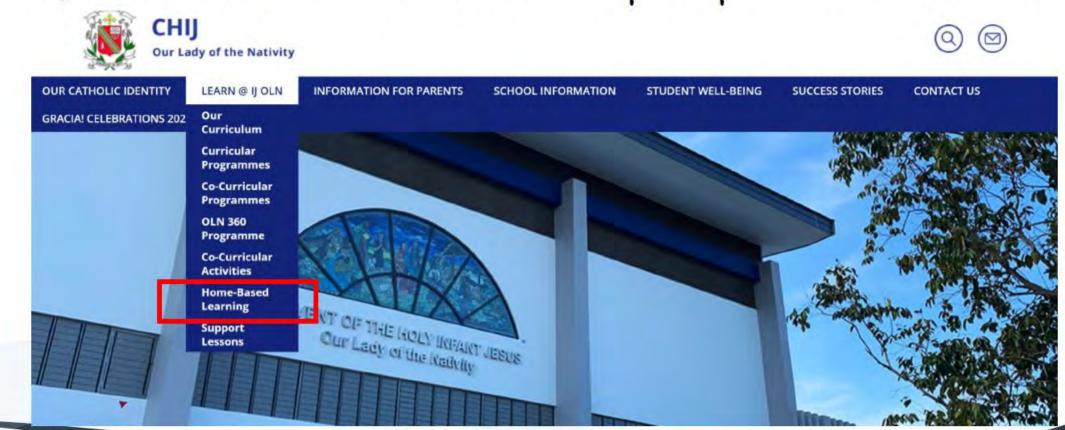
Ensures learning continues from home

Covers academic and non-academic subjects

Includes - online work SLS, Google Classroom, Flipgrid, iMTL etc. - offline work worksheets and activity books etc.



Information related to HBL will be put up on School Website







CHIJ OUR LADY OF THE NATIVITY HOME-BASED LEARNING SCHEDULE 27 SEPTEMBER 2021 - 6 OCTOBER 2021 PRIMARY | & 2 12.00-12.45 1.30 - 2.009.00-10.15 10 15-10 45 11.30-12.00 Time 10.45-11.30 12.45-1.30 (To be completed over 5 days) (Mondays) English Form Teacher's Guidance Period Eve Break Mathematics Eve Break Music / Art / PE / CCE / SS Mother Tongue Language (FTGP) PRIMARY 3 8.30 - 9.15 1.30-2.00 9.15 - 10.0010.00 - 10.3010.30 - 11.0011.00 - 11.4511.45-12.15 12.15-1.15 Time To be completed over 5 days) (Mondays) Mother English Form Teacher's Guidance Period Music / Art / PE / CCE / SS Eye Break Eye Break Mathematics Science Tongue (FTGP) Language PRIMARY 4 9 15-10.00 1.30 - 2.00 10.30 - 11.00 11.45-12.15 8.30 - 9.15 10.00 - 10.30 11.00 - 11.45 12.15-1.15 Tim (To be completed over 5 days) (Mondays) Form Teacher's Guidance Period Mother English Music / Art / PE / CCE / SS Eye Break Science Eye Break Mathematics Tongue Language (FTGP) PRIMARY 5 130-200 10.00 - 10.309.00 - 9.30 11.30 - 12.00 12.00 - 12.45 8 00 - 9.00 9.30 - 10.00 10.30 - 11.30 Time (To be completed over 5 days, (Mondays) Form Teacher's Guidance Period English Mother Subject Maths Science Eve Break Music / Art / PE / CCE / SS Eve Break Language Tongue (FTGP)

The HBL Schedule stipulates the time for each subject. This is to ensure that synchronous lessons can take place.





CHIJ OUR LADY OF THE NATIVITY HOME-BASED LEARNING PRIMARY 1 CHARITY TASK SHEET I will give thanks to the Lord with my whole heart: I will tell of thy wonderful deeds. Psalm 9:1

Date: 27 September - 1 October 2021

Home-based Learning Timetable

Time	9.00 - 10.15	10.15 - 10.45	10.45 - 11.30	11.30 - 12.00	12.00-12.45 (To be completed over 5 days)	12.45 - 1.30	1,30 – 2.00 (Mondays)
Subject	English Language	Eye Break	Mathematics	Eye Break	Music / Art / PE / CCE / SS	Mother Tongue	Form Teacher's Guidance Period (FTGP)

MONDAY	TUESDAY	WEDNESDAY	THURSDAY	FRIDAY
Topic STELLAR Unit 13 - Shared Book Reading [The King's Cake] Learning Outcomes • Read and view attentively for a sustained period of time. • Use word identification and comprehension skills to understand texts and visuals. • Develop rich vocabulary through inferring meaning of words using contextual clues. Online • SLS Lesson Offline • Nil	Topic STELLAR Unit 14 - Spelling List 1 Learning Outcomes • Use accurate and consistent spelling. Online • SLS Lesson Offline Nil	Topic STELLAR Unit 13 - Verbs Learning Outcomes • Use different forms of verbs : base form, regular and irregular past tense forms. Online • SLS Lesson Offline STELLAR Learning Sheet 13.2, (pages 5 - 8).	Topic STELLAR Unit 13 - Word Order Learning Outcomes • Rearrange words to form correct sentences. Online • SLS Lesson Offline STELLAR Learning Sheet 13.3, (pages 9 – 10)	Topic STELLAR Unit 13 - Visual Text Comprehension Learning Outcomes • Apply strategies to understand the content of a poster. Online • SLS Lesson Offline STELLAR Learning Sheet 13.4, (pages 12 - 13)

Task Sheets are prepared to help students manage their schedule, and for parents to be kept abreast of students' learning for the day / week.




- Lessons can be synchronous and asynchronous
- Zoom/Google Meet codes are usually shared via Tok Tok to parents
- Students are encouraged to log on to SLS / Google Classroom to find out information from teachers



- Students are expected to be present during the Google Meet / Zoom sessions.
- No recording of the lesson is permissible as this infringes both copyright and privacy issues.
- Legal action and disciplinary action may be taken if the lessons are recorded without knowledge of the teacher.
- Students who are not able to be present at the stipulated Google Meet / Zoom sessions, are to inform their Subject Teacher, who will then see to the necessary follow-up.



Cyber Wellness CHIJ OUR LADY OF THE NATIVITY





BE CAREFUL SHARE APPROPRIATE CONTENT & SHOW POST GRACIOUSNESS WHEN POSTING ONLINE

8



Approach an **adult** when something online makes you **UNCOMFORTABLE**

DONT

STRANGERS

ONLINE

-

Never share passwords or answers to security questions with anyone

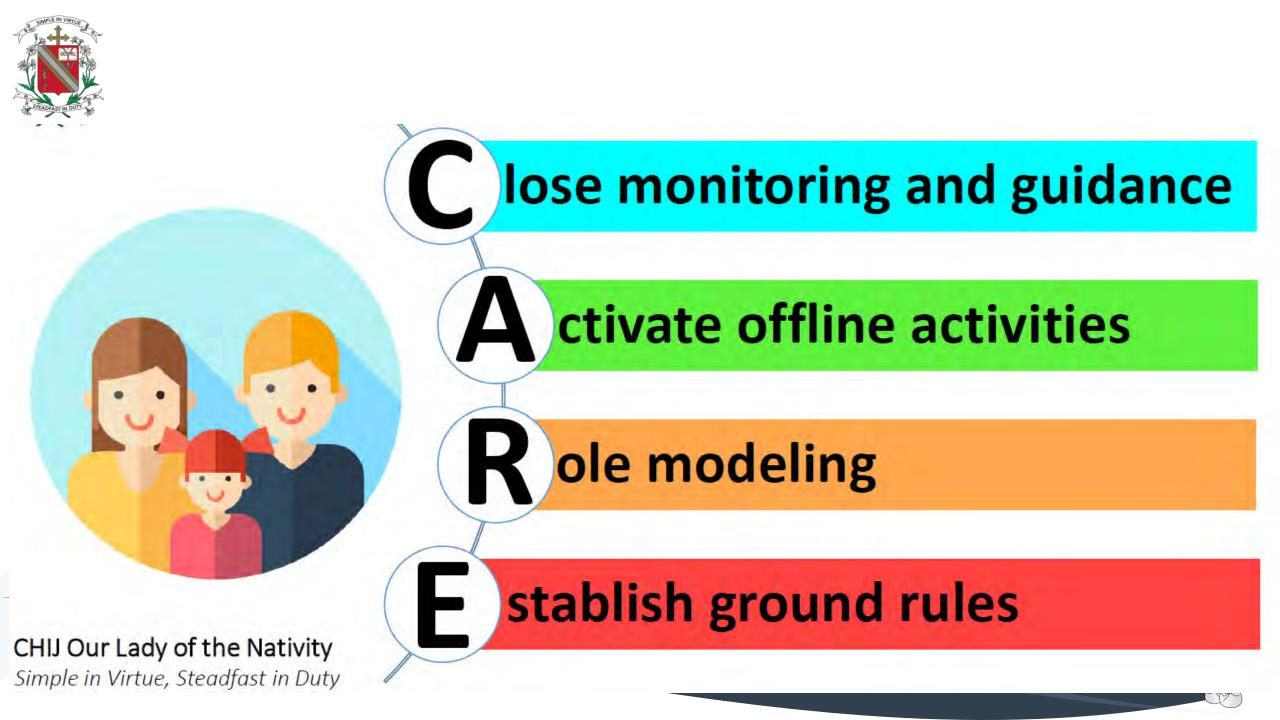




What can Parents do ...

- · Monitor your child's online activity
- · Take note of your child's passwords
- Check your child's messages and online posts periodically. Take note of who she is chatting with and the language used.







Curriculum and Assessment

Sharing by Level Head (CL), Ms Serene Ler & Primary 1 Teacher, Mrs Masturah Azman

CHIJ Our Lady of the Nativity *Simple in Virtue, Steadfast in Duty*







The IJ Girl for Tomorrow

will live out the IJ Mission and GRACIA values as she ...

- 1.Leads with initiative, serves with love
- 2. Thinks creatively and critically
- 3. Communicates confidently, and
- 4.Remains steadfast in the face of challenges





Learning Dispositions:

- Collaborative
- Curious
- Reflective
 - Resilient



What do these Learning Dispositions mean?

- **Curious** e.g. Willing to explore new things
- Collaborative e.g. Takes active part in discussion and shares ideas
- **Resilient** e.g. Does not give up easily
- Reflective e.g. Acts on feedback to make improvement



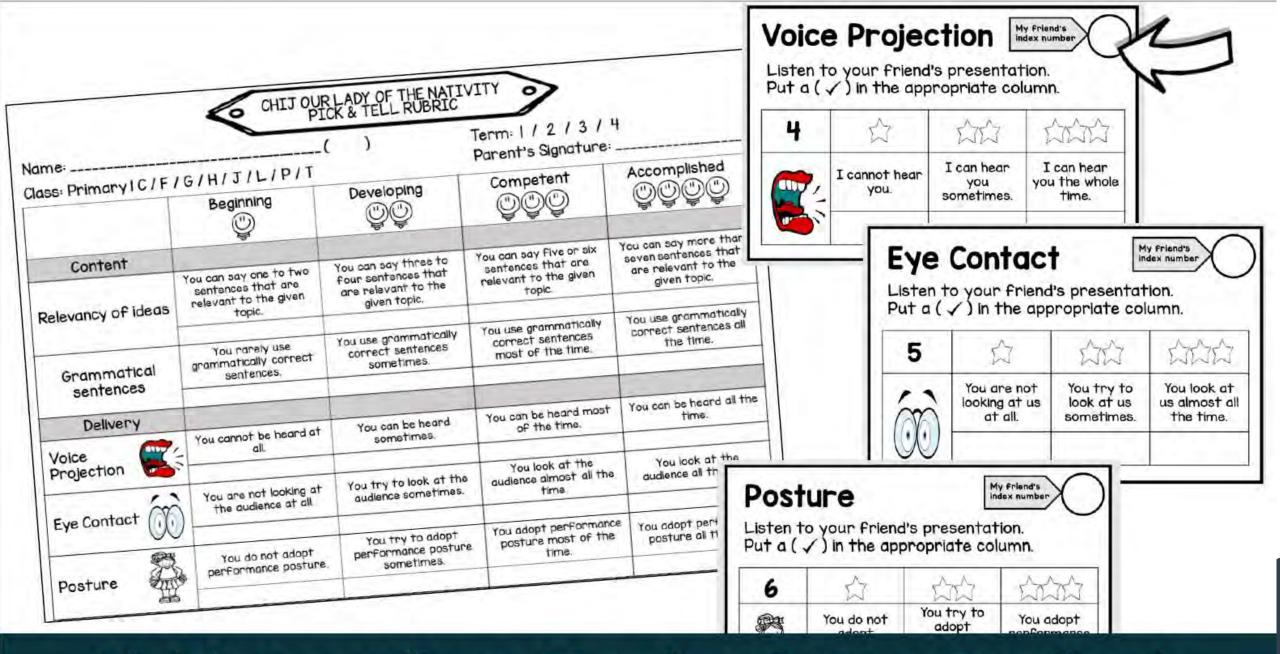


Holistic Curriculum at IJ OLN

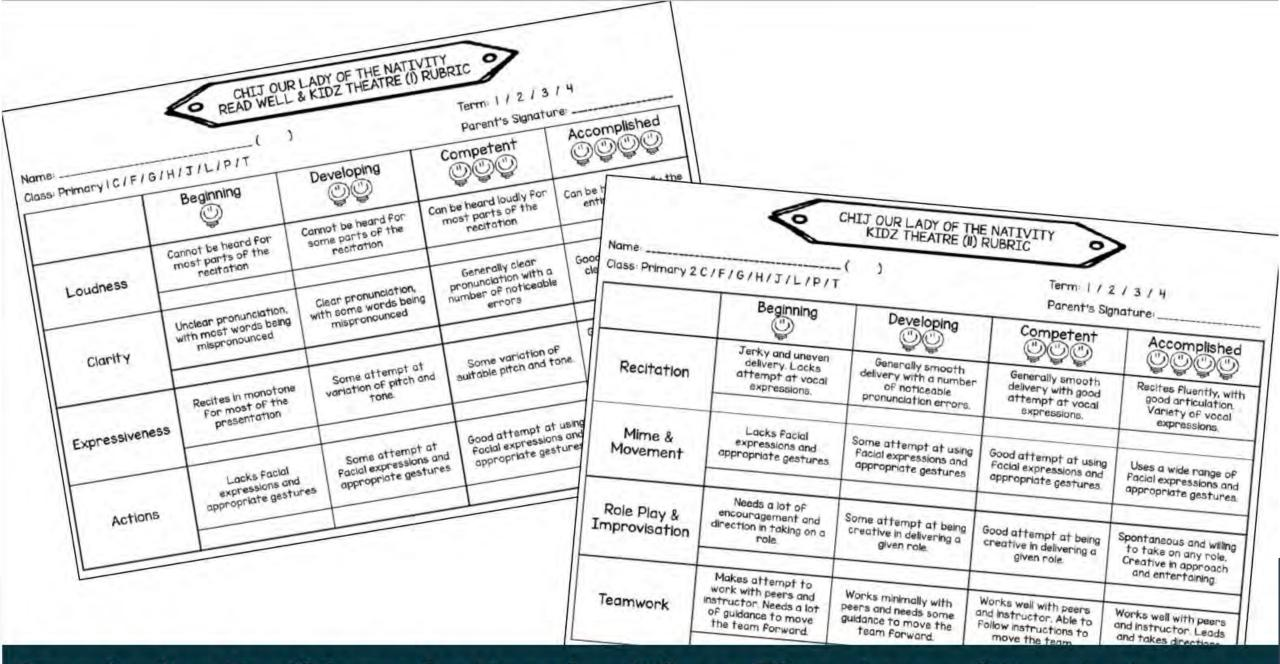
Our programme is guided by our Teaching & Learning Framework which focuses on helping our children to learn:

- Through active and deep learning
- Through teaching processes that activate their learning, promote thinking and discussion, facilitate demonstration of learning
- Through monitoring and provision of feedback
- In a positive environment that encourages collaboration, that is also supported by technology and enriched by feedback





Rich Interactions: Teacher & Peer Feedback



Developing Confidence by Knowing Where They Are and How to Improve

LEAP Oracy Framework

COGNITIVE

Thinking. Organising. Collaborating.

- Have you chosen content that conveys appropriate meaning & intention?
- Have you included examples or reasons?
- Do you have a clear beginning, middle and end?
- Are you building on others' ideas? (adding on or critically reviewing?)

LINGUISTIC

Vocabulary. Editing. Rhetorical Techniques.

- Have you used appropriate vocabulary / register to suit the topic, purpose & audience?
- Have you edited your speech / presentation?
- How have you used rhetorical devices such as humour, metaphor, liveliness, flair, surprise & imaginative contribution in your speech / presentation?

PHYSICAL

Voice. Eye Contact. Posture.

- How are you using voice? (volume, pitch, tone & rhythm of voice?)
- How are you using eye contact to engage listeners?
- How are you using body language? (posture, gestures, facial expressions)

SOCIAL & EMOTIONAL

Awareness. Engagement. Pathos.

- Are you listening actively?
- Are you responding appropriately?
- Are you connecting with the audience?
- Is your presentation delivered with gusto?
- Have you made an impact on the audience?

+ Conceptualised with reference to Oracy Skills Framework Diagram, The Faculty of Education, University of Cambridge

以知 恐维·组织·协作 你能否构思说话的内容,组织话语? 你是否能联系生活经验及先备知识构思说话的内容? 你能否有条理地说话? 你能否有条理地说话? 你能否有条理地说话? 你能否有条理地说话? 你能否有条理地说话? 你能否有针对性地进行交流? 你能否有针对性地进行交流?

你在阐述前能否作出适当的修改?

(如点头、微笑、鼓掌)?

你是否按情境及对象或需要说话?

人的意见并对自己的言语负责?

你在专心聆听时有没有作出适当的回应

你是否主动、积极参与讨论, 表达自己的

你在交谈时是否顾及他人的感受,尊重他

社交与情感

看法?

意识·共鸣·共情

- 你能否围绕着中心说话?

你能否发表看法,并对他人的看法作出适当的回应(如补充、提出建议)?

肢体语言

声音・眼神交流・姿势

- 你说话的语气、语调、语速是否自然、适当?
- 你是否能与对方保持眼神交流?
- 你能否借助肢体、语气等辅助说话、自我
 纠正错误(如手势、改述、替代词、修正、
 重组话语)?

In Summary...

We hope our students would acquire these positive learning dispositions and attitudes towards learning through our curriculum and assessment.



Learning Dispositions:

- Collaborative
- Curious
- Reflective
- Resilient

"I know where I'm going,

I have the tools I need for the journey,

I monitor my own progress, And I know how to improve."



Theme for 2023 :

Whatever your task, work heartily, as serving the Lord and not men.

Colossians 3:23 - 24



Thank You



CHIJ Our Lady of the Nativity *Simple in Virtue, Steadfast in Duty*